



R2A-FG 08/02/19 Item # 13510

W x D x H55" x 34.5" x 79.5"*
*with 4" casters













Two Section R2A-FG



Dimensions / Capacity

zimonorono / oupuorty	THO COULDIN HEAT TO	
Interior Storage Capacity (CF) (AHAM)	50.37 ft ³	
Overall Width x Depth	55" x 34.5"	
Height (including 4" casters)	79.5"	
Door Opening Width x Height	21.75" x 59.25"	
Depth with Door Open at 90°	57"	
Adjustable Shelves	6	
Shelf Dimensions (W x D)	21.25" x 26"	
Adjustable Center Shelves	3	
Center Shelf Dimensions (WxD)	6" x 17.8"	
Crated Shipping Weight	570 lbs	
Crated Length x Width x Height	58" x 37.5" x 81"	
	Two Section R2A-FG	
Electrical / Refrigeration	Two Section R2A-FG	
Electrical / Refrigeration Voltage	Two Section R2A-FG 115/60/1	
•		
Voltage	115/60/1	
Voltage HACR Breaker	115/60/1 15.0 Amps	
Voltage HACR Breaker Electrical Connection (NEMA)	115/60/1 15.0 Amps 5-15P	
Voltage HACR Breaker Electrical Connection (NEMA) Voltage Range	115/60/1 15.0 Amps 5-15P (1) 104-126	
Voltage HACR Breaker Electrical Connection (NEMA) Voltage Range Ambient Temp. Range	115/60/1 15.0 Amps 5-15P ••• 104-126 45° to 100°F	
Voltage HACR Breaker Electrical Connection (NEMA) Voltage Range Ambient Temp. Range Control Setpoint Range	115/60/1 15.0 Amps 5-15P 104-126 45° to 100°F 31° to 52°F	
Voltage HACR Breaker Electrical Connection (NEMA) Voltage Range Ambient Temp. Range Control Setpoint Range Amperage	115/60/1 15.0 Amps 5-15P 1 104-126 45° to 100°F 31° to 52°F	
Voltage HACR Breaker Electrical Connection (NEMA) Voltage Range Ambient Temp. Range Control Setpoint Range Amperage Energy Consumption (kWh/day) @ASHRAE	115/60/1 15.0 Amps 5-15P 104-126 45° to 100°F 31° to 52°F 8 5.05	

_					
n	n	tı	0	ne	
u	u	ш	u	пэ	

☐ Additional epoxy shelves	☐ Tray/Pan slides
☐ Stainless steel shelves	\square 6" Adjustable legs
\square Additional center shelves	\square Condensate pan (HS-5462

Warranty

*	3 Year - parts and Labor on
	entire machine.
	5 Year - Parts on Compressor
٧	alid in United States, Canada, Puert
	Rico and U.S. Territories. Contact
far	ctory for warranty in other countries

Item #:	
Project:	
Qty:	
AIA#:	

Features

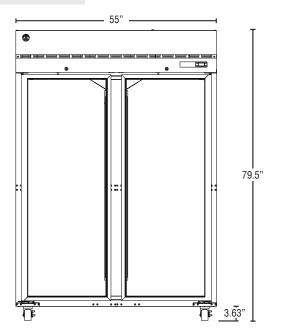
- Maximum interior storage capacity with smallest external footprint
- Stainless steel interior with stainless steel exterior front, sides and top
- Unique ducted air distribution system
- · Energy efficient interior LED light
- Environmentally friendly R290 hydrocarbon refrigerant
- Solid state digital controller with temperature alarms and LED display (Fahrenheit or Celsius)
- Cabinet and doors are insulated with 2-3/8" of CFC free, foamed in place polyurethane
- Glass doors are energy efficient multi pane, argon filled with locks
- Exclusive stepped door design to protect recessed door gasket
- · Self-closing doors with stay open feature
- One piece, full length, chrome handle
- Sturdy 8 gauge stainless steel hinge plate with welded hinge pin
- · Extruded aluminum flush mount door handle
- Field reversible doors
- Evaporator coils are epoxy electrocoated (E-Coat) to help fight corrosion
- Energy efficient automatic hot gas condensate evaporator
- Top mount refrigeration comes standard with a condenser filter
- Refrigerant flow is controlled with thermostatic expansion valve
- Stainless steel shelf supports
- (3) epoxy coated wire shelves are standard
- Center shelves for added storage capacity
- Standard with 4" casters (two with brakes)
- Stackable (two units high) to conserve warehouse floor space
- 10 ft. cord and plug

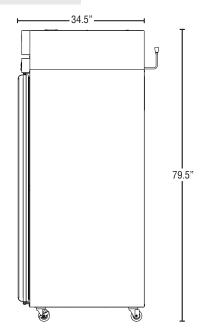




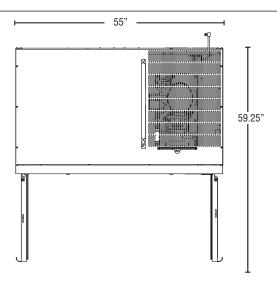
R2A-FG 08/02/19 Item # 13510

FRONT VIEW SIDE VIEW





PLAN VIEW



Cabinet Construction

The exterior cabinet front, sides, and top are constructed of high quality stainless steel. The exterior back, and bottom are constructed of coated steel. The cabinet interior is constructed of stainless steel with a unique ducted air flow system. Three (3) heavy duty epoxy coated shelves per section are standard. Mounted on stainless steel pilasters shelves are adjustable in 1" increments. Cabinet walls and doors are insulated with 2-3/8" of environmentally friendly, CFC free, foamed in place polyurethane. Two interior LED light strips are mounted vertically and controlled by a separate switch on the controller. 4" polyolefin, casters (two with brakes) are standard.

Door Construction

Glass doors are constructed of high grade silver anodized aluminum with a full length chrome handle. Door glass is energy efficient multi pane, argon filled with locks. The door hinges are all metal and include an adjustable torsion spring closure that will not wear out like traditional cam-lift hinges. Hinge plates are constructed of heavy duty stainless steel. Doors stay open at 90° and are self-closing at 75°. Snap-in magnetic door gaskets are durable and easily removed for cleaning. Door hinging is field reversible.

Refrigeration System

The high efficiency refrigeration system is self-contained with an epoxy electrocoated (E-Coat) evaporator for extended life. Top mounted refrigeration system is easily accessible for service and includes a condenser filter with easy access from the top of the unit. The refrigeration system components are assembled on a high density expanded polypropylene platform that is removable from the main unit. A unique ducted air flow system achieves uniform air distribution within the cabinet to eliminate hot spots. Condensate removal is accomplished with a top mounted energy efficient non-electric evaporation system. A thermostatic expansion valve (TXV) controls the flow of environmentally friendly R290 refrigerant through the evaporator. Refrigeration system utilizes a time initiated off cycle defrost to eliminate any ice on the evaporator coil. Solid state digital controls monitor the operation and performance of the refrigeration system. The controls also provide visual high and low temperature and high and low voltage alarms. A LED display shows the cabinet temperature and is adjustable to Fahrenheit or Celsius. 115 volt units are equipped with a ten foot cord and plug (20.0 amps or less).